
ANNUAL IMPACT REPORT





2022

North Bay Theatrics Inc.

TOPIC HIGHLIGHTS

REPORT OUTLINE

2022 Highlights
2022 Partners
Financial Overview
Financial Statements
Looking Forward
Donors List





1



"We feel so lucky to have North Bay Theatrics as a part of our community. They are professional, welcoming, and very adept at working with all ages and skill levels. The staff's 'behind the scenes' dedication to excellence and passion for teaching children shines through in everything they do. We look forward to being a part of future productions. Thank you North Bay Theatrics!" -Michael & Erin, NBTi Parents



Over 500 students enrolled in NBT programs in 2022.

Nearly 1000 students experienced live theatre at their school, performed by their peers.

What we do and how we do it matters.



New Theatre residencies brought drama to the classroom in Petaluma and Kentfield

CREATE



























18 PRODUCTIONS

OVER 2500 COMMUNITY **MEMBERS EXPERIENCED A NBT SHOW**

"I love this theater company and the people working there! Everyone is so kind and supportive and willing to include all walks of life. Please join this theater company if you're from Marin and want to be part of a community theater group! :-)" **NBTi Student**



ш CONFIDENC

44 PERFORMANCES

2nd Annual Theatre in the Park

4 Park Performances 5 Community Events 14% increase in audience attendance



COMMUNITY

HEART



Over \$55,000+ in scholarships and discounted programing given to increase arts access in our communities.

"I have been in multiple plays with this company, and it is AMAZING, we make so many friends, and everyone has a chance to get a role. No matter what, everyone gets some sort of line or part when they are the star, it allows everyone to truly be themselves, and allows everyone to experience the magic of theater." NBT Student 8


2022 PROGRAM PARTNERS





DUNHAM ELEMENTARY SCHOOL







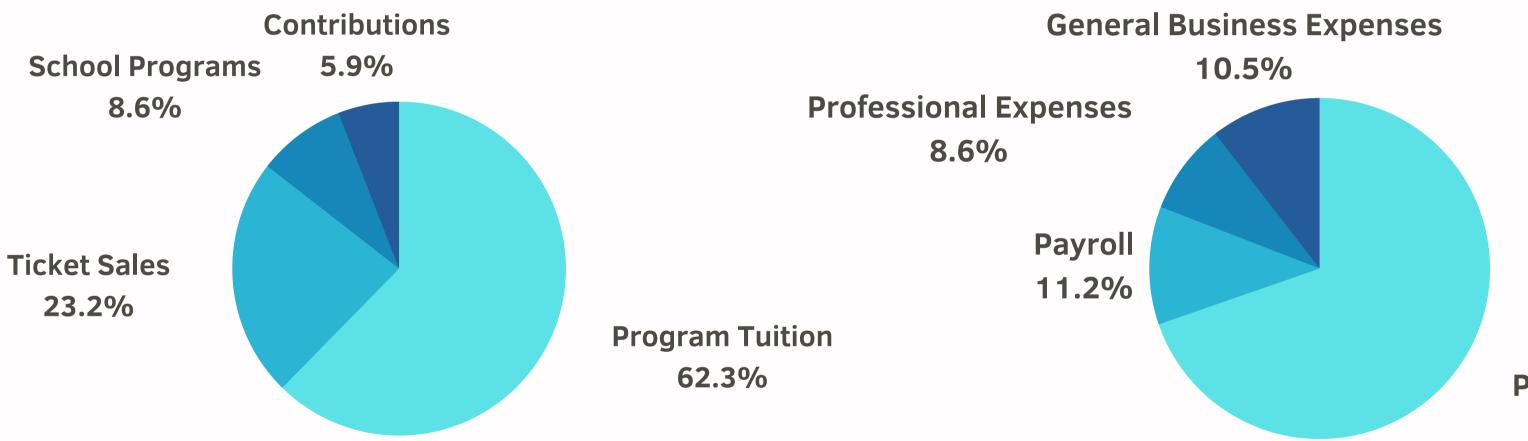
2022 PROGRAM SPONSORS







FINANCIAL OVERVIEW 2022



SOURCE OF REVENUE

Total Operating Revenues \$279,818

Total Operating Expenses \$326,343



Program Expenses 69.7%

STATEMENT OF FINANCIAL POSITION

North Bay Theatrics Inc

Statement of Activity YTD Comparison

January - December 2022



TOTAL	
JAN - DEC 2022	JAN - DEC 2021 (PY)
\$279,550.74	\$14,048.16
\$161.34	\$279.10
\$279,389.40	\$13,769.06
\$323,235.57	\$11,707.57
\$ -43,846.17	\$2,061.49
\$262.50	\$ -15.02
\$ -262.50	\$15.02
\$ -44,108.67	\$2,076.51
	JAN - DEC 2022 \$279,550.74 \$161.34 \$279,389.40 \$323,235.57 \$ -43,846.17 \$262.50 \$ -262.50

13

STRENGTHEN OUR PRESENCE IN SCHOOLS

Diversify Revenue

PROGRAM DEVELOPMENT

Elevate our Community

BUILD OUR REACH

Grow our People



TRUE COMMUNITY THEATRE 2023



TONY GERALDI ENT DR. **)O**MINEE FOUNDING DONOR CIRCLE KIMBALL

OUR

NAME

HERE

Help us grow in 2023 by joining our Founder's Circle!

OUR

NAME

HERE

NAME HERE

PAUL KIMBALL

YOUR

IVEN



GET IN TOUCH WITH US

MAILING ADDRESS 216 E School St Cotati, CA 94931

PHONE NUMBER 707-636-4219

EMAIL ADDRESS

studio@northbaytheatrics.org www.northbaytheatrics.org 16